Dear Parents / Carers,

I hope you are all keeping well and managing to do some home learning even though the summer holidays are fast approaching! Please continue to send in your photos of home learning and any other activities you have been enjoying at home. If you are still working from home, please find the home learning activities below. If you have any questions about the work please send me an email with your query. Our topic this half term is 'hot and cold places' which links together some of the learning in the afternoons.

Make sure you use the following link to continue to use Twinkl resources for free from now on: https://www.twinkl.co.uk/home-learning-hub

Stay safe,

Miss Brand

Week Beginning 13th July 2020:

Task	Phonics	English	Maths	Topic
1	This week we would like you to recap on the alternative graphemes for the 'igh' sound (as in 'night') – 'ie' (as in 'tie') and i_e (as in 'slide') Log onto: https://new.phonicsplay.co.uk/ Using the log in details below: Username: march20 Password: home Click on resources, then choose the 'buried treasure' game. The 'igh'	Follow the link to the Twinkl website: https://www.twinkl.co.uk/share Enter the pin code: BZ4137 Download and read through the story called 'The Zoo Vet'. Ask an adult to help you if you get stuck. Then choose one of the comprehension sheets to answer. Choose the first sheet for slightly easier questions or have a go at the second sheet. Challenge: Choose the third question sheet for a trickier challenge!	Addition Play the snakes and ladders game on page 8 of this document. Write down addition number sentences for each turn you take. E.g. if I am on square 28 and I roll a 5, I can write down 28 + 5 = 33. Use the snakes and ladders game board as a hundred square to help you work out your answers. If you need a dice to use, there is a template for one on page 9 of this document, which you can cut out, fold and tape together to make a dice.	Geography Make your own quiz questions about hot and cold places. You could include facts about Kenya and the North Pole. Remember to use a question mark for the questions. Maybe you could write multiple-choice answers for your questions or write the questions on cards with the answers on the back. Challenge: Have a 'hot and cold' quiz with your family!

	grapheme is within phase 3, the other two graphemes are within the phase 5 section. Challenge: Find some objects around your home that have the 'igh' sound. Write labels for them.		Challenge: Write down your thinking each turn as a number sentence. E.g. I am on 29 and I roll a 4. I write down 29 + 4 = 33	
2	Watch the 'igh' video below: https://www.bbc.co.uk/bitesize/to pics/zvq9bdm/articles/zkhvhbk Practise writing the 'igh' grapheme using sand, chalk, pens, paint or anything else you have available. Challenge: Draw a picture and label the following things: light, night, bright, fright.	Look at the picture of the mysterious door on the left of page 6 of this document. Write sentences about the picture using a capital letter to start and a full stop at the end. What is it? Who might live there? Where is it? Why is it so small? Challenge: Write a description of a character who might live there.	Subtraction Use the sheet on page 10 of this document to make subtraction number sentences. Use a dice to help you choose the numbers to complete the subtraction number sentences. E.g. if I roll a 2, 7 and 9 I would work out 27 – 9 = Use the hundred square on page 11 of this document to help. Challenge: Have a go at the missing number challenge on the right of page 10.	RE Follow the link to the Twinkl website: https://www.twinkl.co.uk/share Enter the pin code: ZV2714 Download and read through the PowerPoint on the 5 Ks with an adult. Have a go at drawing and labelling the 5 Ks. Check the spellings carefully using the powerpoint. Challenge: Can you remember the names of all 5 Ks?
3	Log into Education City using your log in and password from the original home learning pack. Use the 'search content' button at the top right to find and play the game called 'Flies in the Pies' Challenge: Write a list of words that use the 'ie' grapheme. Draw a picture to match each word.	Look at the picture of the festival of colour on the right of page 6 of this document. Can you describe the picture? Can you think of some exciting describing words? Can you write some descriptive sentences? Can you write an AA sentence about the picture? E.g. The bright, pink paint is spraying everywhere! Challenge: Can you describe the picture using all 5 senses? If you were there, what would you be able to see, hear, touch, taste and smell?	Multiplication Have a go at the sheet on page 12 of this document. Help Indiana Jones to cross the bridges by finding all of the missing numbers. Are you counting on or back? Is it in steps of 2, 5 or 10? Challenge: Can you write your own missing number problems?	Science Choose your own animal that lives in a hot or cold place and make a model, collage, painting, mask or fact file about the animal. Challenge: Write about your chosen animal. How are they adapted to their environment?
4	Have a go at the activity on page 5 of this document. Choose your own	Log onto Education city and play some of the year 1 tricky spelling games. Here are some to	Division	Art


	colours for the real words and alien	search for in the 'search content' bar at the top	Look at the sharing questions on	Make your own picture of a hot or cold
	words (nonsense words). Read the	right of the website:	page 13 of this document. Ask an	landscape. It could be a drawing,
	words carefully to see which colour	Stig's tree adventure	adult to help you read the questions	collage, painting or pastel drawing. It
	they should be.	Stig's spelling adventure	then draw on the pictures to help	could be a real place or a made up
		Sten and Klara's sports day	you work out the answers. E.g. Draw	place. What colours will you choose?
	Challenge: Can you think of two		the worms next to each the birds to	Why?
	more real and alien words that use	Challenge: Ask an adult to test you on your	share them out and find the answers.	
	the 'i_e' split digraph?	tricky word spellings. Can you use the letter		Challenge: What can you tell me about
		names to spell a tricky word out loud?	Challenge: Write your own sharing	the place you have drawn?
			question. Draw a picture to	
			represent the question.	
	Have a go at writing your own	Choose some picture cards from page 7 of this	Shape	PE – Athletics
	sentences using the different 'igh'	document and use them to tell a story. Make	Have a go at the 3D shape sheet on	This will be completed at home. Keep
	graphemes from this week. Here	sure you have a beginning, middle and end.	page 14 of this document. Can you	up with daily exercise including walks,
	are some words you could try to	How could you start your story? Where might it	remember the names of the shapes?	cycling, games in the garden, dancing at
	use: night, bright, light, slide, glide,	be set? What characters will you have?	How many of each can you find in	home or even Joe Wicks PE lessons on
3	kite, prize, inside, tie, lie, tried.		the picture? Colour them according	YouTube!
		Challenge: Write down your story in full	to the key.	
	Challenge: Can you write a short	sentences. Don't forget capital letters, full		Challenge: Choose a 'just dance' video
	story using some 'igh' words?	stops and finger spaces!	Challenge: Can you find more of	on YouTube and dance along!
			these 3D shapes in your own home?	


Week beginning 20th July 2020:


Ta	Phonics Phonics	English	Maths	Topic
-	This week we will be recapping all of the phase 5 graphemes Log onto: https://new.phonicsplay.co.uk/ Using the log in details below: Username: march20 Password: home	Write a report about your time in Red Class. What have you enjoyed the most? What do you remember about being in Red Class? You could talk about a particular day you enjoyed or your favourite topic or subject. I particularly enjoyed the Christmas play, Fire of London topic with the firemen helping us on the playground and our trip to the National Space Centre!	Time Make a list of activities that you can do before school and after school. Draw pictures to illustrate your list. Challenge: Write sentences to describe when you do different things during the day. What do you do after you brush your teeth?	PSHE Complete the personality shield on page 15 of this document. Write or draw pictures in each section to complete the shield. Challenge: Write sentences about yourself to explain more about your personality shield.

	Click on resources, then choose the 'flash cards time challenge' game to practise quick recall of all the graphemes. Then choose the game called 'Reading Robot'. Choose 'phase 5', 'Section 1' or 'Section 2' to read words with a range of phase 5 graphemes.	Challenge: Remember to write in full sentences. Can you extend some of your sentences using 'and', 'or', 'because', 'but' or 'so'?	What do you do between lunch and dinner?	
	Challenge: How quickly can you read all the words in one game? Time yourself and see if you can beat your score!			
2	Go to the following website and choose any of the phase 5 comics to read: https://phonicsplaycomics.co.uk/comics.html Challenge: Draw your own comicusing some words that use split digraphs. E.g. You could make a comic called 'The grape and the snake', 'Glide on the slide' or 'Hope climbs a rope'.	Write a letter to your Year 2 class teacher to introduce yourself. Remember to tell Mrs Carpenter who you are, how old you are, things you like and what you are looking forward to in Blue Class. Maybe you could include an interesting fact about yourself! Challenge: Include a question for Mrs Carpenter in your letter.	Time Use a calendar at home to learn the names of the months. Can you remember the correct order? How many months are their? In which month is your birthday? What other special events happen in different months of the year? Challenge: Choose a month of the year to draw a poster about. Write sentences to describe the events that happen in that month.	Art Use a mirror to look closely at your own face. Draw a picture of your face including as many details as possible. You could paint or colour it in too. This will also help Miss Carpenter to get to know you better! Challenge: Include a fact file with your picture with your name, age, height, number of siblings, pets.

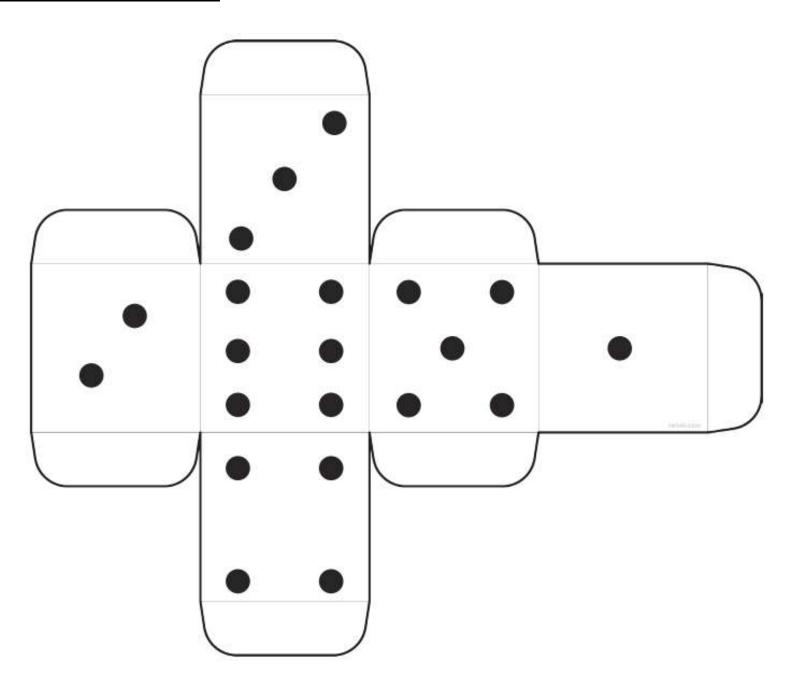
A B B B B B B B B B B B B B B B B B B B					
	libe	slide	splibe	prize	cime
Nonsense Words	white	fline	bike	five	inside
ts [trife	tide	glide	gime	kite
Key Real Words	drime	guibe	pide	stride	bime



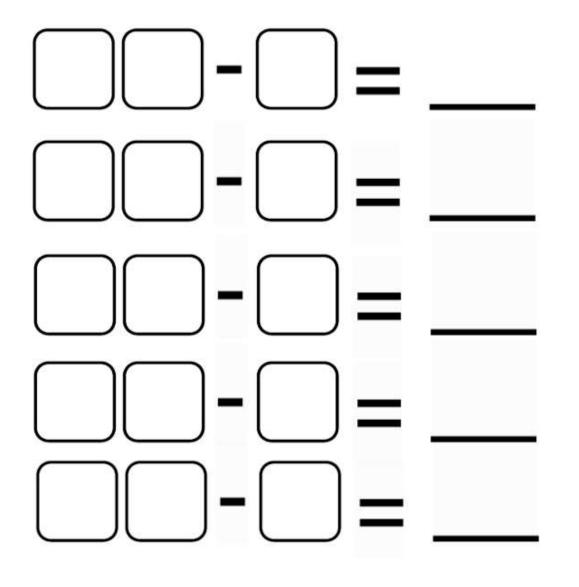




100 FINISH	99	98	97	96	95	94	93	92	91
81	82	83	84	85	85	87	88	89	90
80	79	78	77	76	75	74	73	72	74
61	62	63	64	65	66	67	68	69	70
60	59	58	57	56	55	TO STATE	53	52	51
쑆	42	43	44	459	46	47	48	49	50
4C	39	38	37	36	35	34	33	32	31
22	22	23	24	25	26	27	28	29/	30
7.	19	18	130	16	15	14	13	12	11
1 START	2	3	4	5	8	7	8	٩	10

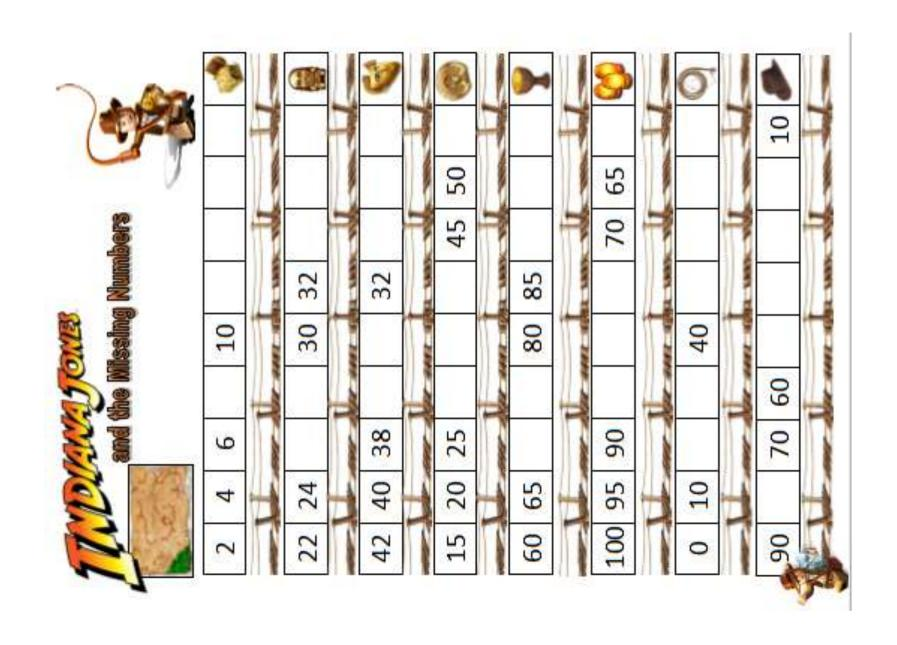


Red Class - Home Learning - w.b. 13th July 2020




$$12 - \Box = 9$$
 $21 - \Box = 15$
 $38 - \Box = 32$
 $\Box - 16 = 4$
 $\Box - 5 = 52$

	10	20	30	04	20	09	70	80	06	100
	6	19	29	39	67	59	69	42	89	66
	∞	18	28	38	87	58	89	78	88	86
100 Square	7	17	27	37	47	57	19	77	87	67
nb	9	16	26	36	95	26	99	92	98	96
S	2	15	25	35	45	55	65	75	85	95
ĕ	4	14	24	34	717	54	79	7.4	84	96
	ю	13	23	33	43	53	63	73	83	93
	2	12	22	32	42	52	62	72	82	92
	1	111	21	31	41	51	61	7.1	81	91



Representing Division

Des has 6 plates. If he shares them out equally between 2 tables, how many will be on each? e.g.







 $6 \div 2 = 3$

mother blackbird has caught 6 worms - how many will each of her three chicks get? ÷.



6+3

has 12 googly eyes to share between them. How many will Julia has drawn 4 monsters and each one get?

7





 $12 \div 4 =$



9+3=

given £9 to share. How much will each of them get?

ŝ

Amina and her brothers are

 $15 \div 5 =$

at each target in turn. How many times does he hit each

4

target?

Dan has 15 arrows. He shoots

 $16 \div 4 =$

them between the 4 members of her family. How many eggs do they each get?

J.

Robyn cooks 16 eggs and shares



NASA have 18 rocket engines to divide between 6 rockets. How many engines will they

build on each rocket?

9









 $18 \div 6 =$

3D Shape Colouring

Use the key to colour in the 3D shapes correctly.

	Key	
Shape	Name	Colour
		blue
		yellow
		purple
\square		green
		orange
<u> </u>		red

